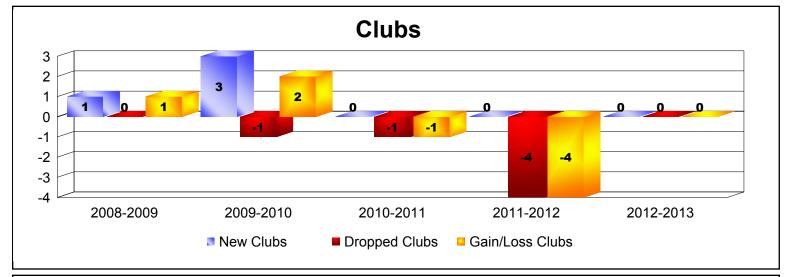
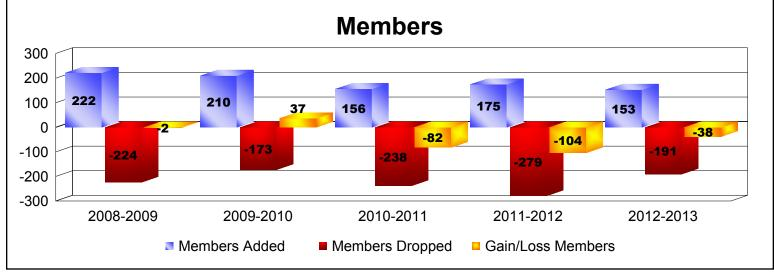
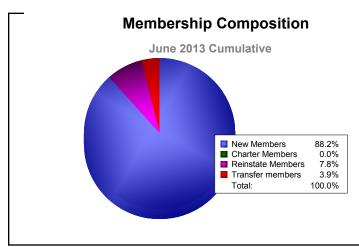
District 4 C2

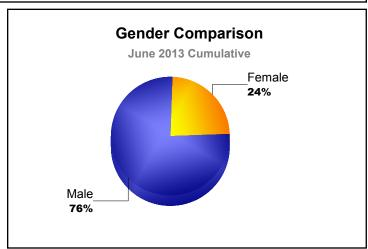
As of June 2013 Cumulative

Year	New Clubs	Dropped Clubs	Gain/ Loss Clubs	New Members	Charter Members	Reinstate Members	Transfer Members	Total Member Added	Total Members Dropped	Gain/ Loss Members
2008-2009	1	0	1	164	30	7	21	222	-224	-2
2009-2010	3	-1	2	119	78	7	6	210	-173	37
2010-2011	0	-1	-1	131	0	14	11	156	-238	-82
2011-2012	0	-4	-4	125	0	36	14	175	-279	-104
2012-2013	0	0	0	135	0	12	6	153	-191	-38
Average	1	-1	0	135	22	15	12	183	-221	-38









MBR0065 Page 1 of 1 9/12/2013 11:20:40AM